

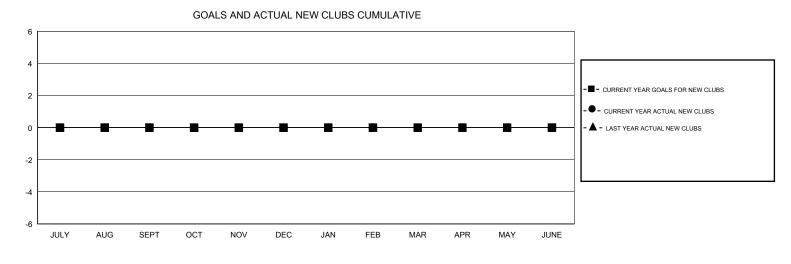
MONTHLY MEMBERSHIP PROGRESS REPORT

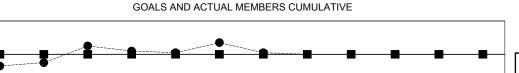
District 14 L

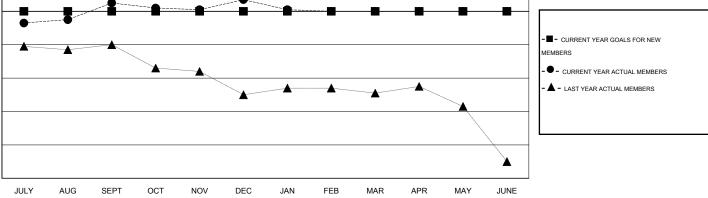
Results as of: 1/31/2016

GMT: Cindy Gregg

GMT: Cindy G	T: Cindy Gregg LOCATION PENNSYLVANIA								GMT CA 1	
-		Clubs			Members					
RESULTS FOR 2015-2016					RESULTS FOR 2015-2016					
QUARTER	NEW CLUB GOAL	NEW CLUBS	DROPPED CLUBS	NET GAIN/LOSS	QUARTER	NEW MEMBER GOAL	CHARTER AND NEW MEMBERS ADDED	DROPPED MEMBERS	NET GAIN/LOSS	
JULY/AUG/SEPT OCT/NOV/DEC	0 0	0	0 0		JULY/AUG/SEPT OCT/NOV/DEC	0 0	22 22	17 20	5 2	
JAN/FEB/MAR APR/MAY/JUNE	0 0	0 0	0 0	0 0	JAN/FEB/MAR APR/MAY/JUNE	0 0	2 0	8 0	-6 0	







DROPPED CLUBS: 0		18 CLUBS OF 41 ADDED 1 OR MORE NEW MEMBERS	GENDER DISTRIBUTION MALE 875 (79.69%)		
DROPPED MEMBERS			FEMALE	223 (20.31%)	
DECEASED CLUB CANCELLED	9 0	CLICK HERE FOR HEALTH ASSESSMENT DATA	FAMILY UNIT MEMBERS		179 87
OTHER	36		HEAD OF HOUSEHOLD		
TOTAL	45		NON-HEAD OF HOUSEHOL	.D	92

20

0

-20

-40

-60

-80

-100